2018 Product Catalog

The OrigaLys' solutions fit your needs



OrigaLys ElectroChem SAS More than 30 years' know-How



Instruments for Electrochemical Analytical Systems



The Company



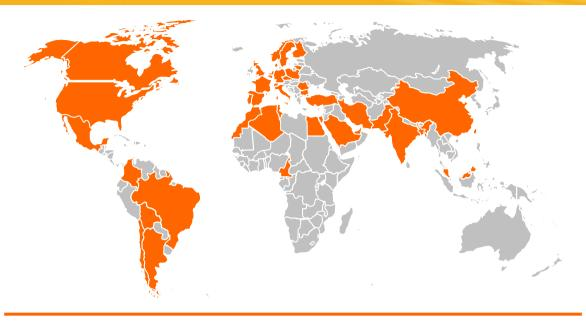
The OrigaLys' team

OrigaLys was founded in 2010, by R&D Engineers coming from Tacussel and Radiometer Analytical based in Lyon, France. Our goal is to propose to the customer "design" products with an affordable price and a high level of quality.

With more than 30 years' background and knowledge in electrochemistry and a worldwide distributor network, the company is able to provide a complete range of Instruments: Potentiostat, Galvanostat, Impedancemeter, Multi-Channels, Rotating Disk Electrode, Software, Electrodes and other Accessories (tips, pellets, corrosion cells and so on). All our products are **MADE IN FRANCE**.

As former designers of VoltaLab devices, such as PGZ301, PGP201 or EDI101, we are able to give you a free repair diagnostic of all your instruments from Radiometer Analytical and Tacussel.

Worldwide Network



Contact Information

Headquarters

Les Verchères 2 1^{er} étage 62A, avenue de l'Europe 69140 Rillieux-la-Pape FRANCE

Phone: +33 9 54 17 56 03 Fax: +33 9 59 17 56 03 Email: contact@origalys.com Web site: www.origalys.com

Distributors

Europe (13): Czech Republic, Denmark, Finland, Germany, Italy, Lithuania, Norway, Poland, Portugal, Romania, Spain, Sweden and The United Kingdom. **Africa (5):** Algeria, Cameroon, Egypt, Morocco and Tunisia.

Asia (9): Bangladesh, China, India, Iran, Malaysia, Pakistan, the Kingdom of Saudi Arabia, Turkey and the UAE.

America (8): Argentina, Bolivia, Brazil, Canada, Colombia, Chile, Mexico and the USA.

If your country is not listed here. **Please contact us directly.** We are looking for distributors



WARRANTY:

5 years on

Instruments



letwork in France



Origalys

Alice Chourrier South area <u>alice.chourrier@origalys.com</u> Tel: +33 (0) 7 68 51 63 89

Maxime Valay North area maxime.valay@origalys.com Tel: +33 (0) 7 82 88 97 90

Headquarters: Les Verchères 2 1^{er} étage 62A, avenue de l'Europe 69140 Rillieux-la-Pape FRANCE

Tel: +33 9 54 17 56 03 Fax: +33 9 59 17 56 03 Email: <u>contact@origalys.com</u> Web site: <u>www.origalys.com</u>



Patrick Balland Grand Est area <u>ctb-choffel@dexis.eu</u> Tel: +33 (0) 3 29 62 40 70

Headquarters: 29, rang de Veseaux Moulin Saint-Nabord 88200 Remiremont FRANCE

Tel: +33 3 29 62 40 70 Fax: +33 3 29 23 10 38 Email: <u>ctb-choffel@dexis.eu</u> Web site: <u>www.ctb-choffel.fr</u>

Check who is your contact in France with your Zip Code on our web site <u>www.origalys.com</u>

Full Range of Products



ElectroChemical Cells

And product's customization he Origastat ran

The OrigaStat range and its software, OrigaMaster, are a new wave in the Electrochemical instrumentation world.

With this new kind of Potentiostat, Galvanostat and Impedancemeter $(10\mu$ Hz - 1KHz), the user can achieve highly accurate results with low noise. With a benefit of over 30 years' of experience in the field of Electrochemistry and Electrochemical measurement devices, the OrigaStat line follows the needs of users.

The OrigaStat line is light, compact and easily transportable. The unique attachable cell kit presents an easy and effortless setup for the user.

The OGS series have been designed for Research and Education and they can address any electrochemical measurement, such as corrosion, coatings, sensors, ...

All Included

Potentiostat Galvanostat Impedancemeter EIS: 10µHz-1KHz RDE Speed Controller PH-meter * T°C Probe * **Option** Plastic cover Beaker Holder Magnetic stirrer RDE - Rotating Disk Electrode



OGS200 ±2 A / ±35 V

All in one product



OGS100 ±100 mA / ±17.5 V

* For OGS100 and OGS200 only

OGJO80

Entry level of the OrigaStat Line

This Potentiostat, Galvanostat, Impedancemeter from **OrigaLys Electrochem SAS** was specially designed for Education and Research.

- Tutorials can be easily prepared in advance and protected by the plastic cover
- Complete solution: Potentiostat, Galvanostat, Impedancemeter (10 μHz 1 KHz), RDE Speed Controller, PC Software
- · Easily transportable
- Everything is adjustable or removable: the lighted cell and the beaker holder.
- A magnetic stirrer can also be added if needed



Main Technical Specifications

2, 3 and 4
±5 V
±17.5 V
±100 mA
±1 nA to ±100 mA in 9 decades
10 μHz to 1 KHz
< 0.1 % FSR (Full Scale Range)
< 0.1 % FSR
0.003 % FSR (Best: 30 fA)
1 TΩ (//20 pF)
1 MHz
USB 2.0
OrigaMaster

Options

• OrigaCell Kit

Orange Plastic cover, lighted and removable cell, beaker holder (with adjustable height) and removable base

• OrigaMix

Magnetic Stirrer

OrigaTrod

Rotating Disk Electrode (RDE)

• OrigaLine

Static Electrodes, Glass Electrodes, Tips, Sample Holder, ElectroChemical Cell, and so on.

OrigaTest

Dummy cell

Luc Martel

Professor of chemistry in PC* Lycée du Parc – Lyon – France

"This scientific tool allows professors from different fields: MP, PC, PSI, PT and TPC to carry out demonstration projects and creates a better understanding of electrochemical measurement."

Compliance with the programs of scientific preparatory classes



Study of:

 Detection of Slow-Fast system
 Potential and Intensity curves

 Evans and Tafel curves
 Chronoamperometry
 Observation of diffusion limited current
 Ferri-Ferro



Testimony

Why did you choose the OrigaStat - OGS080 ?

Luc Martel - Lycée du Parc:

"First time I heard about OrigaLys, it was during our collaboration with the Ecole Normale Supérieure (ENS Lyon). OrigaLys has fixed their Radiometer's instrument."

"After analysing the whole product range on the OrigaLys website <u>www.origalys.com</u>, the OrigaStat OGS080 seemed the most suitable device for our teaching purposes, especially because of the software intuitive programming (flowchart). Indeed, it was one of the most important criteria to select OrigaLys instruments."

"Its evolutionary capacities, such as battery methods implementation, makes the OrigaStat the perfect instrument for preparatory classes for PC*. Thus, we would be able to have great and various methods for teaching."

A Full Application

This Potentiostat, Galvanostat, Impedancemeter from **OrigaLys Electrochem SAS** was specially designed as a real all in one solution:

- Potentiostat, Galvanostat, Impedancemeter (10 µHz - 1 KHz), RDE Speed Controller, pH-meter and temperature measurement.
- Analog I/O and RS232 to control external devices as pump, burette, RDE, current booster and many more.
- · Easily transportable
- Everything is adjustable or removable: the lighted cell and the beaker holder.



• OrigaCell Kit

Orange Plastic cover, lighted and removable cell, beaker holder (with adjustable height) and removable base

• OrigaMix

Magnetic Stirrer

OrigaTrod

Rotating Disk Electrode (RDE)

OrigaBooKst

Current Booster, from 5 A to 20 A

• OrigaMµ

Low Current Probe, down to 1 pA range

• OGFEIS

External EIS module: up to 5 MHz

• OrigaLine

Static Electrode, Glass Electrodes, Tips, Sample Holder, ElectroChemical Cell, and so on.

OrigaTest

Dummy cell



OGSIOO

Electrode connections	2, 3 and 4
Max applied potential	±5 V
Compliance voltage	±17.5 V
Maximum current	±100 mA
Current ranges	±1 nA to ±100 mA in 9 decades (1 pA to 10 nA with OrigaMμ)
EIS capability	10 μHz to 1 KHz
Potential accuracy	< 0.1 % FSR (Full Scale Range)
Current accuracy	< 0.1 % FSR
Current resolution	0.003 % FSR (Best: 30 fA)
Input impedance	1 TΩ (//20 pF)
Potential bandwidth	1 MHz
Computer interface	USB 2.0
Software	OrigaMaster

Marie-Laure Doche

Internship Manager 2° Study Director IUT de Besançon – Vesoul

Compliance with the programs of the Chemical department (IUT, Institut Universitaire de Technologie)



Testimony

Why did you choose the OrigaLys?

Marie-Laure Doche:

"I have selected the OrigaLys instrument because it is designed and manufactured in France. So, I can trust the highly-qualified R&D team and receive an efficient after-sales service. The link with Radiometer Analytical was also a good point, even if the OrigaLys instruments are more modern."



Why did you choose the OrigaStat OGS100?

Marie-Laure Doche:

"The first criteria was the very competitive price, according the provided services. Then, its recent design shows a long-term investment but also easy to use. The students really like the nice shape and mainly its high technological performance."

"The OGS100 perfectly fits the teaching of practical work, registered to the program of the IUT Chemical Department. The software is user friendly for the students."

"OrigaLys always listens to its customers' needs. The team is highly competent and reactive. It is shown in the software improvements as well as quick implementation without any hesitation."

"The OGS100 is a complete instrument allowing us to perform our research."

OG(200

High power

This Potentiostat, Galvanostat, Impedan-cemeter from **OrigaLys Electrochem SAS** was specially designed as a real all in one solution:

- Potentiostat, Galvanostat, Impedance-meter (10 µHz - 1 KHz), RDE Speed Controller, pH-meter and temperature measurement.
- Analog I/O and RS232 to control external devices as pump, burette, RDE, current booster and many more.
- · Easily transportable
- Everything is adjustable or removable: the lighted cell and the beaker holder.

Options

• OrigaCell Kit

Orange Plastic cover, lighted and removable cell, beaker holder (with adjustable height) and removable base

• OrigaMix

- Magnetic Stirrer
- OrigaTrod
- Rotating Disk Electrode (RDE)

OrigaBooKst

Current Booster, from 5 A to 20 A

OrigaMµ

Low Current Probe, down to 1 pA range

• OGFEIS

External EIS module: up to 5 MHz

• OrigaLine

Static Electrode, Glass Electrodes, Tips, Sample Holder, ElectroChemical Cell, and so on.

• OrigaTest Dummy cell



Electrode connections	2, 3 and 4
Max applied potential	±15 V
Compliance voltage	±35 V
Maximum current	±2 A
Current ranges	±20 nA to ±2 A in 9 decades (1 pA to 10 nA with OrigaMμ)
EIS capability	$10\mu\text{Hz}$ to 1 KHz
Potential accuracy	< 0.1 % FSR (Full Scale Range)
Current accuracy	< 0.1 % FSR
Current resolution	0.003 % FSR (Best: 600 fA)
Input impedance	> 10 GΩ (//20 pF)
Potential bandwidth	1 MHz
Computer interface	USB 2.0
Software	OrigaMaster



Sylvain Amand

R&D Manager Aeroprotec – Pau Expert in aeronautic coatings

It has been 3 years that **Aeroprotec** uses an **OrigaStat** – **OGS200** for its extended features.

The OrigaStat OGS200



"It allows us to make an instant analysis and receive accurate results in a short time. As a result, we can know the concentration of species as well as the impact on the metal."

Processing chain



Why did you choose the OrigaStat OGS200?

Sylvain Amand - Aeroprotec:

"We work on the anticorrosion coatings and we need to make measurements on characterizations and on production electrolyte research. By using this potentiostat, we develop the analysis method to anticipate the weak aspect of a process metal deposition."

"This device can be monitored, thus we can easily control the experiment conditions; It brings us a huge capacity to realize measurement on research field, and mainly on the process itself. The results are very relevant."

"The instrument is also useful to analyse metals in aqueous solution. It is a good environment advantage."

Detailed specifications

	Origalat		
	OGS080 OGS100 OGS200		
Potentiostat	yes		000100
Galvanostat	yes		
Impedancemeter	yes		
Maximum current	±100 mA ±2 A		
Compliance voltage	±17.5		±35 V
Max applied potential	±5 V	•	±15 V
Voltage ranges	±1 V, ±2 V ai	nd ±5 V	±3 V, ±6 V and ±15 V
Potential accuracy	-1 1/ -2 1 0	< 0.1% FSR*	
Potential resolution	30 µV		91 µV
Maximum scan rate	50 μν	200 V/s	51 μν
		9 (12 with low	9 (14 with low current
Current ranges	9	current option)	option)
with standard board	±1 nA to ±1		± 20 nA to ± 2 A
with low current option	Not available		oA to 10 nA
Current accuracy	< 0.1% FSR		
Current resolution			0.003 % FSR (600 fA)
Potentiostat rise/fall time	< 2 µs		
Input Impedance	>1 TΩ (//2	•	>10GΩ (//20 pF)
Interfaces	USB 2.0		
Acquisition time	>100 µs		
IR compensation	Manual and automatic feedback Manual and automatic static		
Electrodes connections		2, 3, 4	
A/D converter		16 bits	
EIS capability	10 µHz to 1 KHz. l	Jp to 5 MHz if conr	nected to the OGFEIS
Analog I/O	Not available		Yes, 1
External current booster	Not available	Fron	n 5 A to 20 A
Floating option	No	, versatile connect	tivity
Filters		1 µs to 1 s, analo	g
Dimensions (DxWxH)	000 105		
Dimensions (unfolded	326 x 135 x 4 326 x 247 x 4		400 x 135 x 418 mm 400 x 247 x 418 mm
feet)	326 X 247 X 4	18 mm	400 x 247 x 418 mm
Power requirements	90-264Vac, 47-63Hz, 30VA		90-264Vac, 47-63Hz, 120VA
Weight	5.5 kg		8 kg
PC Software	OrigaMaster (by USB 2.0)		
Cell cable length	On demand		
Temperature control	Not available -10°C to 105°C (14°F to 221°F)		
*ECD - Full Scale Dange			

*FSR = Full Scale Range

Subject to change without notice

landstat

Potentiostat for the field

This Potentiostat, Galvanostat, Impedancemeter from OrigaLys Electrochem SAS was specially designed for **outside measurements**:

- Complete solution: Potentiostat, Galvanostat, Impedancemeter (10 μ Hz - 5 MHz), RDE Speed Controller and PC Software (OrigaMaster)
- A laptop can be integrated into the box.
- Easily transportable due to its luggage cabin size and its wheels



Safe thanks to the key lock system



Options

• OrigaMix

Magnetic Stirrer

- OrigaTrod
- Rotating disk Electrode (RDE)
- OrigaBooKst
- Current Booster, from 5 A to 20 A
- OrigaMµ

Low Current Probe, down to 1 pA range

OrigaLine

Static Electrodes, Glass Electrodes, Tips, Sample Holder, ElectroChemical Cell, and so on.

• OrigaTest

Dummy cell



Electrode connections	2, 3 and 4
Max applied potential	±5 V
Compliance voltage	±17.5 V
Maximum current	±100 mA
Current ranges	±1 nA to ±100 mA in 9 decades
Potential accuracy	< 0.1 % FSR (Full Scale Range)
Potential resolution	30 μV
Current accuracy	< 0.1 % FSR
Current resolution	0.003 % FSR (Best: 30 fA)
Input impedance	1 TΩ (//20 pF)
Potential bandwidth	1 MHz
Computer interface	USB 2.0
Software	OrigaMaster

landStat



- Corrosion & Cathodic
 Protection Survey
- Pipes & Tank: Gas, Oil and Water
- Navy Industry: Reinforced Concrete Structure
- Coating & Plating
- And many more

Connection from the car







Connection from the instrument





Connection to the field







OrigaBoost

Powerful

If you need higher current ranges you easily can add our booster, OrigaBoost. The **OrigaBoost** increases the maximum current of the following instruments:

- OrigaStat: OGS100 and OGS200
- LandStat

The maximum current can be increased easily by adding a module of 5 A. Thus, 4 ranges are available:

5 A, 10 A, 15 A and 20 A.

How it works?

The Booster consists in connecting 1 Drive Unit and Power Units of 5 A to an OrigaLys' potentiostat



The **Drive Unit** replaces the front panel of the **OrigaLys**' Potentiostat. Thus, you connect the electrodes to the **Drive Unit** and not anymore to the potentiostat.





Electrode connections	2, 3 and 4
Max applied potential	±15 V
Compliance voltage	±20 V
Maximum current	±5 A / ±10 A ±15 A / ±20 A
Resolution	0.003%
Accuracy	< 0.1 % FSR (Full Scale Range)
Operation mode	Potentiostat/ Galvanostat
Bandwidth - Potentiostatic - Galvanostatic	50 KHz
Software	OrigaMaster
Instrument compatibility	OGS100 OGS200 LandStat OGFEIS

The **OrigaFlex** is a Multi-Channel system. Three different modules are available: 500 mA, 1 A and 5 A.

Each module is a real **Potentiostat** and **Galvanostat**, allowing simultaneous and independent measurements (including temperature control).

Up to 10 channels can be connected to a **Drive Unit** (or a sum of 20 A). The Drive allows a big reliability since it includes a **Dummy Cell** facilitating tests before experiments. It is also an excellent way to check the cords and the instrument.


An impedance module can be added to each module, without limitation with the Drive Unit.



OGF500 ±500 mA / ±20 V



For instance, you can build this system:





he OrigaFlex rar



This OrigaFlex system includes:

- 1 x Drive Unit & Dummy Cell
- 5 x OGF500
- 1 x OGFEIS

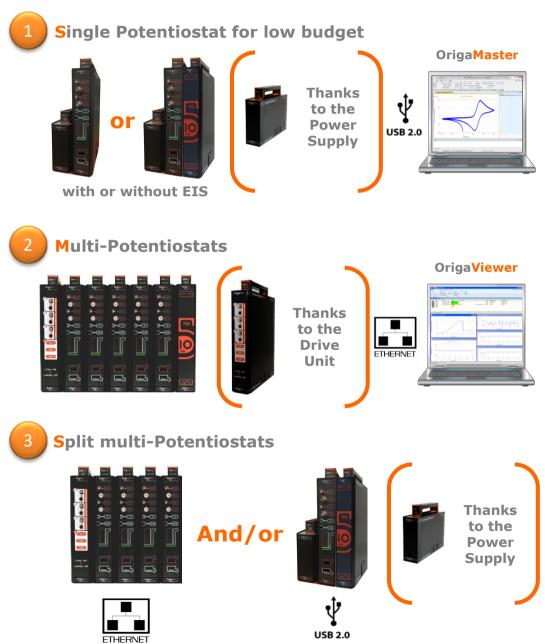




10 µHz - 5 MHz



From a single to a multi and flexible configuration...





Thanks to a networking system, the possibilities are without limits...



No limit multi-Potentiostats



Thanks to an Ethernet Switch.

You can connect all the Drive Units to your Switch


By multiplying the Drive Units, you connect as many Channels as you need.



Either 1 Drive Unit, 2, 3 or more



OrigaViewer





Example: 9 channels and 2 EIS

OrigaFlex, from 1 to 999 channels

Supplying the system...

Multi-Channel mode



Use the **Drive Unit**, if you need more than one Channel

Drive Unit & Dummy Cell

3 main functions:

- It supplies current to the channels, as the sum of each amps channel connected to a Drive Unit shall not exceed 20A or 10 Channels.
- It allows connection to a computer via Ethernet. Thus, the PC software included, called OrigaViewer (without charge or licence) can control every channel of the system. Individually, each channel can be controlled by the PC software OrigaMaster via USB.
- Finally, thanks to its dummy cell, functional tests can be performed on cords and on the different Channels. Thus, it is ensured that each method will be perfectly performed.

Mono-channel mode

Use the **Power Supply**, if you need just one Channel to begin

low it works



Power Supply - OGFPWR

2 main functions:

- 1. It supplies current to only one channel (500 mA, 1 A or 5 A).
- 2. It also supplies current to an EIS module.

It is **not connected to a PC**. The connection has to be made **from the Channel (via USB** from the rear panel). Here, the channel is controlled by **OrigaMaster**. **No Dummy Cell inside**

Technical specifications:

Power: 100-240Vac – 50-60Hz – 1KVA Weight: 3.10 kg Dimensions (Length x Width x Height) : 28.5 x 8.3 x 24.15 cm





For example: Five 500 mA Channels + One EIS Channel



For example:

One 500 mA Channel One 500 mA Channel + or One EIS Channel This Potentiostat, Galvanostat, from **OrigaLys Electrochem SAS** was specially designed as independent module:

- In case Channels are added, simultaneous measurements on different Channels can be synchronized.
- EIS measurement is optional. To proceed, an EIS module (**OGFEIS**) has to be connected.
- This individual Channel can be addressed directly to a PC, via USB and so controlled by **OrigaMaster**.
- 2 LED Displays available: one to see the Status or the potential and one to see the Channel numbering.
- Up to 10 Channels OGF500 with 1 Drive Unit & Dummy Cell

Options

• OGFEIS

- External EIS module: 10µHz-5MHz • OrigaTrod Kit
- Rotating Disk Electrode (RDE) and its Speed Controller (**OrigaBox**)

• OrigaMµ

Low Current Probe, down to 1 pA range

• OrigaMix

Magnetic Stirrer and its Speed Controller (**OrigaBox**)

• OrigaLine

Static Electrodes, Glass Electrodes, Tips, Sample Holder, ElectroChemical Cell, and so on.

• Battery Cell Holder See picture below







Electrode connections	2, 3 and 4
Max applied potential	±15 V
Compliance voltage	±20 V
Maximum current	±500 mA
Current ranges	±5 nA to ±500 mA in 9 decades
Potential accuracy	< 0.1 % FSR (Full Scale Range)
Potential resolution	450 μV on ±15 V
Current accuracy	< 0.1 % FSR
Current resolution	0.003 % FSR (Best: 150 fA)
Input impedance	10 GΩ (//20 pF)
Potential bandwidth	1 MHz
Computer interface	Ethernet or USB 2.0
Software	OrigaViewer or OrigaMaster

This Potentiostat, Galvanostat, from **OrigaLys Electrochem SAS** was specially designed as independent module:

- In case Channels are added, simultaneous measurements on different Channels can be synchronized.
- EIS measurement is optional. To proceed, an EIS module (**OGFEIS**) has to be connected.
- This individual Channel can be addressed directly to a PC, via USB and so controlled by **OrigaMaster**.
- 2 LED Displays available: one to see the Status or the potential and one to see the Channel numbering.
- Up to 10 Channels OGF01A with 1 Drive Unit & Dummy Cell

Options

• OGFEIS

- External EIS module: 10µHz-5MHz • OrigaTrod Kit
- Rotating Disk Electrode (RDE) and its Speed Controller (**OrigaBox**)

• OrigaMµ

Low Current Probe, down to 1 pA range

• OrigaMix

Magnetic Stirrer and its Speed Controller (**OrigaBox**)

• OrigaLine

Static Electrodes, Glass Electrodes, Tips, Sample Holder, ElectroChemical Cell, and so on.

• Battery Cell Holder See picture below





3501

Electrode connections	2, 3 and 4
Max applied potential	±15 V
Compliance voltage	±20 V
Maximum current	±1 A
Current ranges	±10 nA to ±1 A in 9 decades
Potential accuracy	< 0.1 % FSR (Full Scale Range)
Potential resolution	450 μV on ±15 V
Current accuracy	< 0.1 % FSR
Current resolution	0.003 % FSR (Best: 300 fA)
Input impedance	10 GΩ (//20 pF)
Potential bandwidth	1 MHz
Computer interface	Ethernet or USB 2.0
Software	OrigaViewer or OrigaMaster

Philippe Marx

Manager of AMF Company Lury sur Arnon – France

Expert in the manufacture of components based on Nickel-Titanium (Nitinol) shape memory alloys for the medical device business and high technology applications.

Compliance with the standard ASTM F2129



Helpful to:

- Specify all the conditions of the test to show without ambiguity the respect of the standard.
- Explain the performances obtained in the relations with the states of surface of the material and the quality of the passivation layer.



Testimony

Why did you choose the OrigaFlex - OGF01A ?

Philippe Marx - AMF Company:

"A corrosion test is very delicate to realize for several reasons. It is necessary to know how to interpret the curves of corrosion and understand the phenomena."

"It is necessary to give to the laboratory series of implants with several qualities of state of surface and several thicknesses of passivation layer. It is only with such a level of trial report that we can hope to win the trust of an auditor of CE or FDA marking."



"Those who want to integrate ways of in-house test can contact Origalys."

OGFO5A

This Potentiostat, Galvanostat, from **OrigaLys Electrochem SAS** was specially designed as independent module:

- In case Channels are added, simultaneous measurements on different Channels can be synchronized.
- EIS measurement is optional. To proceed, an EIS module (**OGFEIS**) has to be connected.
- This individual Channel can be addressed directly to a PC, via USB and so controlled by **OrigaMaster**.
- 2 LED Displays available: one to see the Status or the potential and one to see the Channel numbering.
- Up to 4 Channels OGF05A with 1 Drive Unit & Dummy Cell



Main Technical Specifications

O ptions

• OGFEIS

External EIS module: 10µHz-5MHz • OrigaTrod Kit

Rotating Disk Electrode (RDE) and its Speed Controller (**OrigaBox**)

• OrigaMµ

Low Current Probe, down to 1 pA range

• OrigaMix

Magnetic Stirrer and its Speed Controller (**OrigaBox**)

• OrigaLine

Static Electrodes, Glass Electrodes, Tips, Sample Holder, ElectroChemical Cell, and so on.

• Battery Cell Holder See picture below





Electrode connections	2, 3 and 4
Max applied potential	±15 V
Compliance voltage	±20 V
Maximum current	±5 A
Current ranges	±50 μA to ±5 A in 6 decades
Potential accuracy	< 0.1 % FSR (Full Scale Range)
Potential resolution	450 μV on ±15 V
Current accuracy	< 0.1 % FSR
Current resolution	0.003 % FSR (Best: 1,5 nA)
Input impedance	10 GΩ (//20 pF)
Potential bandwidth	100 KHz
Computer interface	Ethernet or USB 2.0
Software	OrigaViewer or OrigaMaster

NEW BOARD

High Electrochemical Impedance Spectroscopy (EIS)

Performing EIS measurements becomes easier with this additional module dedicated to Impedance.

 Once the module is added to any kind of Channel, the OrigaMaster software allows a potentiostatic and galvanostatic control, over a frequency of:

10 μ Hz to 5 MHz

- Included into OrigaMaster and OrigaViewer, you can find all the EIS methods:
 - Potential Dynamic EIS
 - Potential Fixed Frequency (Capacitance)
 - Galvanic Dynamic EIS

Compatibility

- OGF500
- OGF<mark>01A</mark>
- OGF<mark>05A</mark>
- OGS100
- OGS200
- LandStat



OGFEIS connected to an OGS200

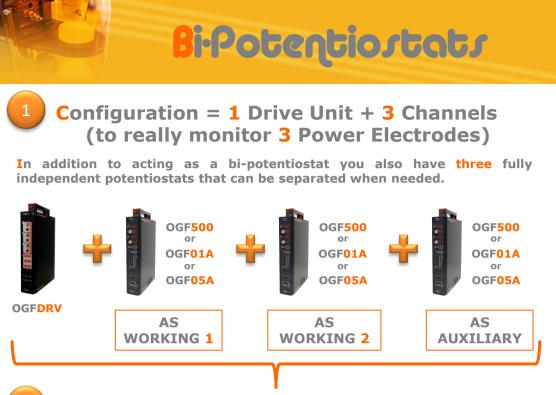
OGFEIS connected to an OGS100





GFE

Frequency range	10 μHz – 5 MHz
Frequency resolution	5 ppm
Input range	±15 V
Signal types	Sine with delay and Average on 1 to 10 determinations
Input Channels	E and I from the Potentiostat/galvanostat or X and Y external signals
Potential AC Amplitude	6μV to 7,5V maximum
Current AC Amplitude	100% of range I, best resolution 6ppm
Data	Nyquist, Bode, Admittance, Mott- Schottky
Analysis	Fit and simulation, Find circle, Element subtraction, Export Data
Software	OrigaMaster and OrigaViewer



OrigaFlex bi-potentiostat configuration



OrigaViewer

Example: 1 x OGFDRV + 3 x OGF500

Recommendation for an optimal configuration:

Current Work 1 + Current Work 2 < Current Aux

Please consult us for more information

Detailed specifications

	Origa <mark>Flex</mark>		
	OGF500	OGF01A	OGF05A
Potentiostat	yes		
Galvanostat	yes		
Maximum current	±500 mA	±1 A	±5 A
Compliance voltage	±20 V		
Max applied potential	±15 V		
Voltage range	±15 V		
Potential accuracy	< 0.	1% FSR (full scale range	e)
Potential resolution		450 µV	
Maximum scan rate		200 V/s	
Current ranges	9 (14 with low current option)	9 (13 with low current option)	6 (11 with low current option)
with standard board	±5 nA to ±500 mA	±10 nA to ±1 A	±50 μA to ±5 A
with low current option		1 pA to 10 nA	
Current accuracy		< 0.1% FSR	
Current resolution	0.003 % FSR (Best: 150 fA)	0.003 % FSR (Best: 300 fA)	0.003 % FSR (Best: 1,5 nA)
Potentiostat rise/fall time		< 4 µs	
Input impedance		10 GΩ (//20 pF)	
Interfaces	Ethernet, USB 2.0		
Acquisition time		<u>></u> 100 µs	
IR Compensation	Yes, n	nanual and automatic St	atic
Electrode connections		2, 3, 4	
A/D converter		16 bits	
EIS Capability		10 µHz to 5 MHz	
Analog I/O		Yes, 1	
External Booster of current		No	
Floating option	No versatile connection		
Filters	1 µs to 1 s, analog		
Dimensions (DxWxH)	300 x 85 x 450 mm 300 x 120 x 4 mm		
Power requirements	88-264 Vac, 47-63 Hz, 30 VA	88-264 Vac, 47-63 Hz, 40 VA	115/230 Vac, 47-63 Hz, 150 VA
Weight	4.55 kg	4.55 kg	8 kg
PC Software	OrigaMaster (by L	JSB 2.0) and OrigaViewe	er (by Ethernet)
Cable length	On demand		
Temperature control	-10°C to 105°C (14°F to 221°F)		

Subject to change without notice

The most sensitive Low Current Potentiostat

The **OrigaMµ** allows to perform very low current measurement of the following instruments:

- OrigaStat: OGS100 and OGS200
- OrigaFlex: OGF500, OGF01A and OGF05A
- LandStat

The current range can be decreased to: 1 pA, 10 pA, 100 pA, 1 nA and 10 nA.



How it works?

This low current potentiostatic probe can be used alone (manual mode) or connected (remote mode) to an **OrigaLys'** instrument.

Remote Mode

Connecting the **OrigaMµ** to an **OrigaLys'** potentiostat allows to fully operate the excellent response time of the **OrigaMµ**.

Driven by purely analog signal and supplied on battery during measurements (no risk of interference), you can implement using **OrigaMaster** all standard electrochemical methods including impedance up to 1 KHz (for **OGS** and **LandStat** only).

Manual Mode

The **OrigaMµ** can be used alone, thus it applies a constant potential (from ± 1 V).

Here, the current ranges are:

 ± 100 pA, ± 1 nA and ± 10 nA.

Electrode connections	2 or 3
Max applied potential	±2 V (Remote mode) ±1 V (Manual mode)
Compliance voltage	±7 V
Current ranges Remote mode: 5 Manual mode: 3	±1 pA, ±10 pA, ±100 pA , ±1 nA and ±10 nA
Best resolution	30 aA
Accuracy	< 0.1 % FSR (Full Scale Range)
Operation mode	Connected or alone
Software	OrigaMaster if connected None if alone
Instrument compatibility	OGS100 OGS200 LandStat OGF500 OGF01A OGF05A

OrigaTrod hit

Rotating Disk Electrode (RDE)

Radiometer's EDI101 and CTV101 Legacy (same designer)

The Kit is composed by

OrigaTrod

Rotating Disk Electrode (RDE) From 100 to 10,000 rpm

OrigaTrod fits on most glass cells, with an NS 14/23 ground joints. Manufactured with noble plastics PETP, PTFE, PEEK and the best stainless steel.

A metallic and removable barbed fitting allows a neutral gas to flow through the electrode when it is used in a corrosive atmosphere.

The electrical signal is ensured thanks to graphite contact doped with silver.

With an optical digital encoder, **OrigaTrod** guarantees a rotation speed accuracy of 0.35%.

It's fully compatible with the tips from Radiometer.

Origa<mark>Box</mark>

Rotating disk Electrode **Speed Controller**

OrigaBox is really a tiny piece of high technology using an ARM9 processor. Thus, we are able to obtain a 0.35 % digital regulation of the Rotating Electrode Speed (and without risk of runaway).

OrigaBox offers a unique flexibility.

Delivered with its PC Software and connected by USB, it drives the **OrigaTrod**. But, it is also adapted to the environment. With a specific cord, **OrigaBox** can receive an analog signal from any kind of Potentiostats.

Froduct compatibility							
OrigaTrod (without OrigaBox)	OGS080, OGS100, OGS200 and LandStat						
OrigaTrod and OrigaBox	OGF500, OGF01A, OGF05A and other brands						

Product compatibility

A complete solution

OrigaTrod kit





It's fully compatible with the tips from Radiometer.

RDE Stand

This stand for RDE is composed by: - A standard stand With a robust base The height is easily adjustable

- A glass cell

The volume can vary, on demand. This cell can also be thermostated. With its 5 holes, the cell can fit RDE, counter electrodes, working electrodes and reference electrodes.



OrigaTrod Kit

When the OrigaTrod is used together with the OrigaBox, it is provided with a box. Thus, everything is safely transported.

This kit contains:

- OrigaTrod
- OrigaBox
- USB Key, containing the software (PC Control Panel)
- User's manual
- The convenient cords
- The box

Not delivered with tips, pellets or sample holders. But, it has been designed to carry it, easily.

OrigaTrod lt



Rotating Disk Electrode with a Built-in Speed Controller

Suitable to any kind of brands: Metrohm-Autolab, Bio-Logic, CH Instruments, and so on

Compatible with tips from Radiometer-Hach

From 100 to 5,000 rpm



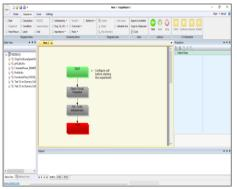
Monitoring manually the rotation speed of the OrigaTrod and directly on the device.



External Power Supply

The system needs to be directly supplied by a standard AC / DC switching adaptor $12\mathrm{V}$ output.





OrigaMaster

rigasoft

Dedicated to mono-potentiostat.

Windows interface. Compatible with Windows XP, Vista, 7, 8 and 10.

Products' compatibility

- OrigaStat: OGS080, OGS100 and OGS200
- OrigaFlex: OGF500, OGF01A and OGF05A
- LandStat

And Copy Enfault columns Reporters 2 Top based Very 2	exade Chine RI externation for externations for With down					
Au-J Da. Yop Prof. String Order 2000 String Orde	Etil Confilm Normaly	94 201423412464	Sangle orga orga orga orga	Separate Name Cashendra fin COL fin COL fin	Sequence Date 2014-01-01 10.8 2014-01-01 10.8 2016-01-01 10.8 2016-01-20	
the second		0 200 mm at a	<u>,</u>	My~	h h	aa Mary 2
0 0 55 1 15 Potenta (harved 12 - 502 for			114,148,		1 1	
0 0.5 1 1.5 Pateria			01	81_005.077	•	3 36

OrigaViewer

Dedicated to multi-potentiostat.

Windows interface. Compatible with Windows Vista, 7, 8 and 10.

Products' compatibility

• OrigaFlex: OGF500, OGF01A and OGF05A



OrigaBox Interface

Allows to control the Speed Controller of the RDE and the Magnetic Stirrer. Windows interface. Compatible with Windows XP, Vista, 7, 8 and 10.

Products' compatibility

- OrigaBox: RDE (OrigaTrod)
- Magnetic Stirrer (OrigaMix)

OrigaMaster

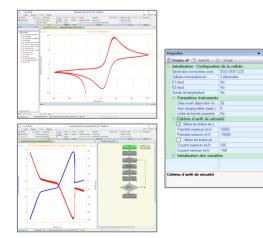
Easy to use and licence free



Multi-Windowing Changing scales in real time Overlaying without limit

- ✓ Windows Interface
- Easy graphic programming
 - ✓ Up to 10,000 cycles
 - ✓ Zooming in real time

✓ Export data to Excel, Open Office, Regressi ...



Opening two OrigaMaster or more at the same time

	Courte Riginges		Ya * noropol 🔒		Acard Sigura	Mathani		Ageneral S
Vertexes Curve Instructure During	0-0- A 0 0- 0.	Copier time in process pupiers Copier time in process pupiers Contra anti-Ample CounteryCall, NOS, RND, 1122-DRN - a	Adianti Adianti adianadiani	cuter	2 Couper Co Coper To Selectorertail Recordspaces	Peolite Solte Feolite Solte Rage	Penner kon in discusses Penner toats: to coarbe: Difficher is Coarbe april: the Penalty	Consultation
0 10000 0 00000 0 00000 0 00000 0 00000 0 00000 0 00000 0 00000 0 00000 0 00000 0 00000 0 00000 0 000000 0 000000 0 000000 0 0000000 0 00000000 0 000000000 0 0000000000000 0 000000000000000000000000000000000000	Potentio Dynu	entic EIS : Duration 2n	111405		HERCE (Support Support (Called Support (Called Support) Called Support) Called Support (Called Support) Called Support	Start c	- orders and	,

1st OrigaMaster

2nd OrigaMaster

✓ Expert mode

- ✓ No point or time limitation
 - ✓ Safety criteria
 - ✓ Customization

✓ Multi-languages: English, French and Chinese

4 languages are available

Multilangua

25



*Language by default

2	Français - French						
	A 😂 🖬 🏟 • Nouveau 1 - OrigaMaster 5 – 🗖 🗙						
Accueil Séquenc	e Courbe Réglages				Style	• A prop	oos 😡
🚰 💑 Couper	🔽 Barre d'état 🔰 Fenêtre Pr	opriétés Fermer tous les documents	Chinois				
Copier	Fenêtre méthodes Fenêtre So	rtie	🔠 Anglais				
Coller Mil Sélectionner tout	Fenêtre données		Français				
Presse-papiers	Affichage	Fenêtre	Langue				

3				*1	中文 - Chinese 🎽	
) =				New 1 - OrigaMaster 5	- 0
主页 測	试过程 曲	线 设置				风格 • 关于
🚔 👗 剪切	□ 状态栏	属性视图	关闭所有文档	Chinese		
1 1 1 1 1 1 1 1 1 1 1 1 1 1 1 1 1 1 1	方法视图	输出视圈		English		
粘贴 全部选择	数据视圈			French		
剪贴板	视	2	窗口	Language		

A		Pol	ski - Polish		
Strona główna S	efencja Wykres Usta	awienia			Style ~ O/ info 🕡
Wklej	🔲 Status paska narzędzi	Widok wyjście	Zamknij wszystkie dokumenty Zamknij wszystkie dokumenty Curve Wyświetlacz Krzywa po Eksp. Okna	Chinese Polish	



For other languages, contact us: Deutsch, Português, Română, Türkçe, Čeština, العربية, 百本語, 한국어, Dansk, हिंदू, Italiano, Русский, etc. OrigaMaster's Methods

	LandStat	OrigaStat	Origa <mark>Flex</mark>		
	MMETRY				
Pot. Cyclic Voltammetry (CV)		✓			
Pot. Advanced Cyclic Voltammetry		✓			
Gal. Cyclic Voltammetry		✓			
Pot. Linear Voltammetry		✓ ✓			
Pot. CV 4 limits					
Pot. Interactive CV		✓			
Staircase Voltammetry (SCV)		✓			
	RONO				
Open Circuit Potential (OCP)		✓			
Chrono Amperometry (CA)		✓			
Chrono Amperometry Expert		✓			
Chrono Coulometry (CC)		✓			
Chrono Potentiometry (CP)		✓			
Chrono Potentiometry Expert		✓			
Interactive Potentiometry		✓			
Single Chrono Amperometry		✓			
	DANCE				
Pot. Dynamic EIS		✓			
Pot. Fixed Frequency EIS (Capacitance)		✓			
Gal. Dynamic EIS		✓			
CORF	ROSION				
Pitting corrosion		✓			
General corrosion (Rp)	(Rp) ✓				
Coupled corrosion (Evans)		✓			
Polarization for corrosion (Tafel)		✓			
Zero Resistance Ammeter (ZRA)	✓	√ *	×		
PL	JLSE				
Pot. Differential Pulse (DPV)		✓			
Gal. Recurrent Differential Pulse		✓			
Pot. SW Voltammetry (SWV)		✓			
Potentiometric Stripping Analysis (PSA)	✓	√ *	×		
BATTERIES and S	UPER CAPAC	ITORS			
Single Charge or DisCharge		√			
Gal. Charge and DisCharge Cycle		√			
Expert Charge and DisCharge Cycle	√				
PITT		√			
GITT		√			
Constant Power		✓			
Profile Generator		✓			
Internal Resistance		✓			
	MEASUREMEN	IT			
pH fixed Calibration	√	√ *	×		
pH auto Calibration	· ·	· √*	*		
pH measurement	· · · · · · · · · · · · · · · · · · ·	 ✓*	*		
mV measurement					
	\checkmark	√ *	×		

OrigaViewer

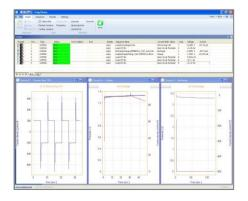
Secure and licence free



Powerful Database Temperature control and safety criteria Independent and simultaneous measurements

- ✓ Windows Interface
- Save and store all the experiment conditions

 ✓ 3 levels of users:
 Administrator, Supervisor and Operator



The software is protected with ID and Password



- Recoverable Data thanks to a Buffer inside the instrument
 - ✓ No point or time limitation
 - ✓ Expert mode
 - ✓ Customization

OrigaViewer's Methods

	naga Viewe r				
	OrigaFlex				
	OGF500 OGF01A OGF05A				
VOLT	TAMMETRY				
Pot. Cyclic Voltammetry (CV)	✓				
Pot. Advanced Cyclic Voltammetry	✓				
Gal. Cyclic Voltammetry	✓				
Pot. Linear Voltammetry	✓				
Pot. CV 4 limits	✓				
Pot. Interactive CV	×				
Staircase Voltammetry (SCV)	✓				
	HRONO				
Open Circuit Potential (OCP)	✓				
Chrono Amperometry (CA)	✓				
Chrono Amperometry expert	✓				
Chrono Coulometry (CC)	✓				
Chrono Potentiometry (CP)	√				
Chrono Potentiometry expert	✓				
Interactive Potentiometry	×				
Single Chrono Amperometry	✓				
	h the OGFEIS module)				
Pot. Dynamic EIS	√				
Pot. Fixed Frequency EIS (Capacitance)	✓				
Gal. Dynamic EIS	 ✓				
	RROSION				
Pitting corrosion	<i>✓</i>				
General corrosion (Rp)	✓				
Coupled corrosion (Evans)	<i>✓</i>				
Polarization for corrosion (Tafel)	✓				
Zero Resistance Ammeter (ZRA)	×				
	PULSE				
Pot. Differential Pulse (DPV)	\checkmark				
Gal. Recurrent Differential Pulse	✓				
Pot. SW Voltammetry (SWV)	\checkmark				
Potentiometric Stripping Analysis (PSA)	×				
BATTERIES and	SUPER CAPACITORS				
Single Charge or DisCharge	\checkmark				
Gal. Charge and DisCharge Cycle	✓				
Expert Charge and DisCharge Cycle	✓				
PITT	✓				
GITT	✓				
Constant Power	✓				
Profile Generator	✓				
Internal Resistance	✓				

Accessories

ORIGASENS

ORIGATIP



AR

N

NS

OrigaLys provides any kind of Reference, Working, Selective and Auxiliary/Counter Electrodes: Calomel, Ag/AgCl, Platinum, Silver, Glassy Carbon, Combined, Fluor, Calcium and Nitrate.

Many more on demand

- Platinum, Glassy Carbon...

- Aluminum, BDD, Nickel...

- Active area: ø6 or 13mm

- Pellets: ø8 or 15mm

Sample Holders:

ORIGACCESS



With the electrodes, we offer any kind of connectors (BNC, UHF and so on), length and shielded cords.

STATROD

Static Electrode Banana connector PEEK material

For Tips

ORIGACELL

A.6

0.0000

OrigaLys supplies cells with:

Tips:

Pellets:

- Potentiostats: OrigaCell Kit for OrigaStat
- Electrodes: any kind of Glass or Plastic beakers
- Specific applications: Corrosion Cells, thermostated Cells

↓ Th

N

STAND

The cell stand was specially designed to support cell & a Rotating disk Electrode (OrigaTrod)

ORIGAMIX

Magnetic Stirrer Exchangeable From 100 to 1,500 rpm







BATTERY HOLDERS

Coin Cells

- Flat Cells
- Cylindrical Cells



ORIGATEST

External Dummy Cell CV



EIS

OrigaSens - Electrodes

Origaccess - Cords

Drigaline

Electrode Overview

Reference	Hg/HgO, Ag/AgCl, ECS, Cu/CuSO ₄ ,
Auxiliary and Working	Silver rod ø3mm, Platinum disc ø10mm, Platinum wire ø1mm , Platinum plate 5x5mm
Combined	Platinum ring ø8x1,5 + Ag/AgCl
Selective	Fluor, Nitrate, Calcium, Cadmium, Lead,
рН	Annular Junction, ø12x103mm
Other	Liquid Junction Protection Tube ø12: 140 mm, porous pin, NS14/23 sleeve joint

Cord Overview					
Connectors	BNC, UHF, Banana ø2 or 4mm, DIN, Pin DIN and other on demand				
Adaptors	BNC/BNC, BNC/Banana, Banana/double banana, UHF/BNC and so on				
Shielded?	Standard cords are shielded Not shielded on demand				
Length	Standard: 0,16cm, 0.25cm, 1m or 2m Any kind of length on demand				
Power Cord	Fr, UK, US, CH and more on demand				
Other	- Isolated Alligator clamp - Standard Alligator clamp - Temperature probe - Crystal tube				





OrigaTip Tips – Pellets

Tips from **OrigaLys** can be used with our **RDE** (OrigaTrod) and with the **Static Electrode** (StaTrod) but also with most of other RDE on the market. All the tips are in PEEK (PolyEther Ether Ketone) material.

Diameter (mm)

2 and 5

5

_

Available Tips

Material

70% Copper and 30% Nickel

316L Stainless

Aluminium

. ..

In addition to tips, **OrigaLys** provides a whole range of sample pellets.

Main Specifications

- ✓ Thickness:
- For all the pellets: 3 mm

\checkmark	Di	а	n	٦	е	t	е	r	
	~								

- 8 mm
- Or 15 mm

Available Pellets

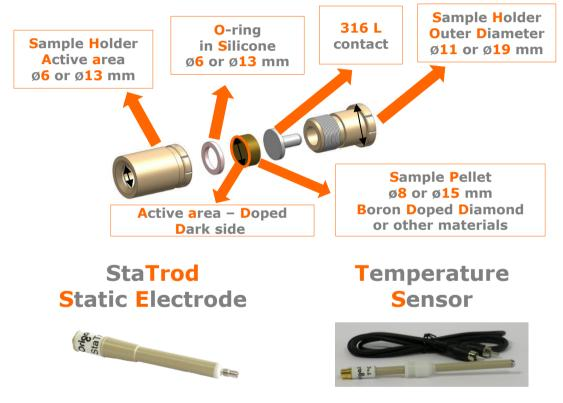
Antimony	5		
Cadmium	5	Material	Diameter (mm)
Carbon Steel XC38	5	316L Stainless	8 and 15
Cobalt	5	A37	8
Copper	5		
Glassy Carbon	3 and 5	Aluminium	8
Gold	2 and 5	Boron Doped Diamond (BDD)	8 and 15
Iridium	5	Copper	8 and 15
Iron	5	Glassy Carbon	8 and 15
Lead	5	Gold	8
Nickel	2 and 5		
Palladium	2	Graphite	8
Peek	0	Iron	8
Platinum	2 and 5	Nickel	8 and 15
Rhodium	2	Platinum	8
Silver	2 and 5	Silver	8
Tin	5	Stainless Steel	8
Titanium	5		
Tungsten	1	Tungsten	8
Zinc	2		

OrigaTip Sample Holder

Pellets from OrigaLys can be used with a **Sample Holder**, which can be adapted on the **RDE** (OrigaTrod) and on the **Static Electrode** (StaTrod) but also with most of the RDE on the market, as any kind of tips.

All the Sample Holders are in **PEEK** (PolyEther Ether Ketone) material.

2 different sample holders with an active area of 6 or 13 mm diameter



This Static Electrode can fit all the tips and sample holders from OrigaLys. It matches much more tips from other manufacturers.

Main Specifications


- ✓ Material: PEEK
- ✓ Length: 114 mm
- ✓ Diameter: 11 mm
- ✓ Connector: Banana plug ø4 mm

This temperature probe can fit all the glass cells from OrigaLys. It matches much more cells thanks to its sleeve and RCA connector.

Main Specifications

- ✓ Material: PEEK
- ✓ Length: 103 mm
- ✓ Diameter: 7,5 mm
- ✓ Head: Titanium

OrigaCell Kit



The OrigaCell Kit fits exclusively the OrigaStat range: Every part is adjustable and removable

OrigaCell Corrosion Cells



The right cell for your application:

For Disc samples

Thermostated cell for corrosion with sample holder for discs and platinum disc counter electrode.

- Volume = 100 to 200 ml
- Disc diameter = 1,5 cm
- Disc active area = 1,33 cm2
- One Pt ø10 mm disc counter electrode
- One Ag/AgCl reference electrode
- Temperature probe

For Flat samples

Two different cells:

- Thermostated
- Non-thermostated

Ideal for cavernous corrosion

Ideal for under coating corrosion tests. Corrosion cell for flat samples with a large surface.

- Volume = 100 to 200 ml
- Sample active Area = 22,9 cm²

OrigaCell – The Cell you need

Origaline



OrigaCell – Plastic and Glass Cell							
Number	1	2	3	4	5	6	
Max volume	150 ml	150 ml	150 ml	130 ml	100 ml	100 ml	
Material	Glass	Glass	Glass	Plastic	Glass	Glass	
Thermostated	Yes	No	Yes	No	Yes	No	
Reference	AR00369	X12.OGL.031	AR00483	-	X10.OGL.003	D10.OGL.075	
Compatibility	All	All	All	All	OrigaStat*	OrigaStat*	

* Use only with the OrigaCell Kit for the OrigaStat

Special Request: Please contact us

OrigaTrod RDE Stand





This stand for RDE is composed by:

A standard stand

With a robust base The height is easily adjustable It is also removable

A glass cell

The volume can vary, on demand. This cell can also be thermostated. With its 5 holes, the cell can fit RDE, counter electrodes, working electrodes and reference electrodes made by OrigaLys or not.

OrigaMix



Magnetic Stirrer

- ✓ Exchangeable
- ✓ Swiss made motor
- ✓ Fitting OrigaStat
- ✓ 100 to 1,500 rpm

Battery Holders





CR2032 Coin Cell

Swagelok Holder:

- ✓ Exchangeable
- ✓ Banana connectors: ø2mm

To be used with OrigaFlex

Dimensions:

- ✓ Length: 8 cm
- ✓ Width: 4,2 cm
- ✓ Height: 6,5 cm
- ✓ Height with the Swagelok: 11,4 cm

Main Specifications:

- ✓ Empty weight: 44,51 g
- ✓ Full weight: 200 g
- ✓ Operating temperature : -30°C à 80°C
- ✓ Receptacle

Fitting the following batteries:

- ✓ Coin Cells
- ✓ Flat Cells
- ✓ Cylindrical Cells

To be used with **OrigaFlex**

Main Specifications for the batteries:

- ✓ Thickness: 3,2 mm maximum
- ✓ Diameter: 20 mm maximum

Main Specifications:

- ✓ Temperature sensor
- ✓ Operating temperature: -30°C to 80°C
- ✓ Receptacle

Other Battery Cell Holders: On demand



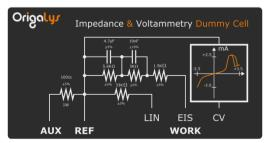


The **OrigaTest** is an external dummy cell, easily transportable, allowing to:

- Verify the main technical specifications of the OrigaLys range of products, such as: OrigaStat, LandStat or OrigaFlex.
- ✓ Familiarize with the OrigaMaster software, in order to prepare, to run and to examine experiments.
- $\checkmark\,$ Check the cords. Thus, you can determine if the cables are fully operational or if you need to change them.

Main Dummy Cell functions

- ✓ Linear Voltammetry (LIN)
- ✓ Cyclic Voltammetry (CV)
- ✓ Impedance (EIS), double loop
- ✓ Auxiliary (AÙX)
- ✓ Reference (REF)
- ✓ Work (WRK)
- ✓ 2 or 3 electrodes



Radiometer's Maintenance

Services



As former designers of Radiometer and Tacussel, we are able to give you a repair diagnostic of all your instruments from Radiometer Analytical and Tacussel:

- ✓ VoltaLab range, such as PST006, PGZ100, PGP201, PST050, PGZ301 or PGZ402.
- EDI101 and CTV101.

General Services



Training day

OrigaLys offers its expertise and knowhow to enable you to be more competitive and efficient or train you to the use of OrigaLys' devices in your business or research.

Do not hesitate to consult us if you have any needs in the following areas:

- ✓ Electrochemistry
- ✓ Batteries
- ✓ Corrosion
- ✓ Coatings



Customization

The accessory or the device, you are looking for, does not exist yet? You do not find the device which fits your needs?

- ✓ OrigaLys can design, with you and for you, a special equipment.
- ✓ From the first specifications to the final products, we are by your side.
- ✓ We can create, with you and then implement, a customized method into our software.

Compatibility

Compatibility table of OrigaLys products	06/080	OGJIOO	06/200	Lດກຸປ ໌ ໄຮດຮ	OGF500	OGFOIA	OGFO5R
Origa Trod	~	✓	✓	✓			
Origa <mark>Box</mark>	Built-in	Built-in	Built-in	Built-in	v	v	v
Origa Trod Lt	~	~	✓	✓	~	✓	~
Origa <mark>Mix</mark>	~	~	✓	✓	√*	√*	√*
Origa <mark>Mµ</mark>	×	~	✓	✓	✓	✓	~
Origa <mark>B</mark> oo <mark>K</mark> st	×	~	✓	✓	×	×	×
OGF <mark>EIS</mark>	×	~	✓	✓	✓	✓	~
Origa <mark>Cell</mark> Kit	~	~	✓	×	×	×	×
T°C probe	×	~	✓	✓	✓	✓	~
Battery Holder	×	×	×	×	✓	~	~
Origa <mark>Test</mark>	✓	~	✓	✓	✓	✓	✓

* To be used with the OrigaBox (Speed Controller)

+



For instance:



OGS200 \pm **OrigaTrod** \pm **OrigaCell Kit**



Coatings

Instruments

Are you looking for a « Plug and Play » system?

Do you wish for a solution fitting your needs?

Coating is a topic involving corrosion. As it is electrochemical in nature, it requires electrochemical techniques using sophisticated devices, to perform:

- Characterization measurements
- Research on Electrolyte for production processes
- Study of species concentration
- Impact on the metals

With the OrigaLys instruments, you are able to understand why a treatment does not work and how improve it.

5 reasons to choose it

- $\checkmark\,$ Following the bath composition
- ✓ Developing new deposits
- ✓ Monitoring the deposit quality
- ✓ Controlling your waste waters
- ✓ 5 year warranty





Accessories

- ✓ OrigaCell Kit Built-in electrochemical cell
- ✓ OrigaTrod Rotating disk Electrode (RDE)
- ✓ Sample Holder ø 8mm
- ✓ Glassy Carbon tip ø 3mm
- ✓ Platinum tip ø 5 mm

Software methods

- ✓ Open Circuit Potential
- ✓ Cyclic Voltammetry
- Electrochemical Impedance Spectroscopy
- ✓ Corrosion methods: pitting and general corrosion

Corrosion Analysis

- ✓ Tafel slope analysis
- ✓ Corrosion rate: automatic calculation of polarization resistance (Rp)



Teaching

Are you looking for a « Plug and Play » potentiostat?

Do you wish for a solution fitting your budget?

Preparing practical works in advance and store it.

The students can easily change the parameters to see their influence on:

- Diffusion limited current
- Detection of Slow-Fast system
- Potential and Intensity curves
- Evans and Tafel curves

With the OrigaLys instruments, the use is totally safe:

- Only plastic, no glass
- No Mercury
- All the connections are secured

5 reasons to choose it

- ✓ Easy to use because it's a all in one solution
- ✓ Safe (without Mercury)
- $\checkmark\,$ Good value for money
- ✓ 5 year warranty
- ✓ Compact, only 13 cm width

Instruments

✓ OrigaStat – OGS080



Accessories

- ✓ OrigaCell Kit Built-in electrochemical cell
- ✓ OrigaTrod Rotating disk Electrode (RDE)
- ✓ Platinum tip ø 2 mm

Software methods

- ✓ Open Circuit Potential
- ✓ Linear Voltammetry
- ✓ Cyclic Voltammetry
- ✓ Chrono methods
- ✓ Electrochemical Impedance Spectroscopy

Analysis

- ✓ Tafel slope analysis
- ✓ Peak search
- ✓ Regression Circular
- ✓ Data transfer to Excel and Regressi



Subject to change 25-01-2018

Country Representative

OrigaLys ElectroChem SAS

Les Verchères 2 62A, avenue de l'Europe 69140 RILLIEUX-la-PAPE FRANCE **2** +33 (0)9 54 17 56 03 **a** +33 (0)9 59 17 56 03 <u>contact@origalys.com</u>